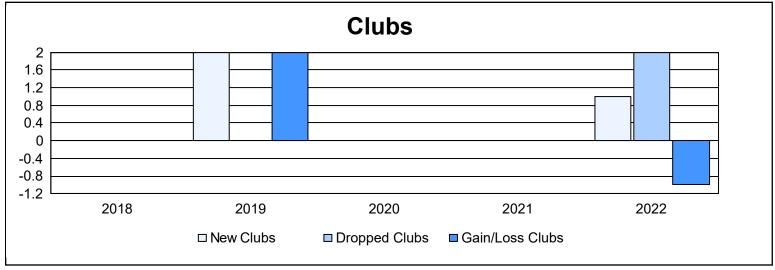
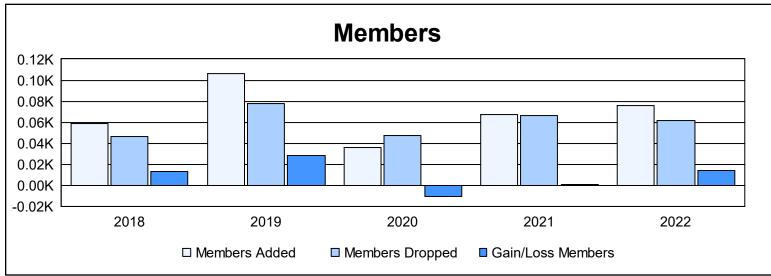
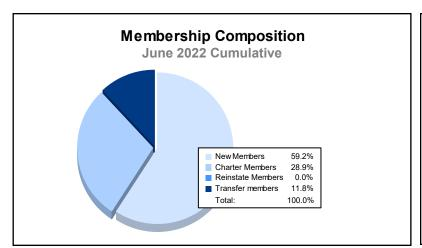
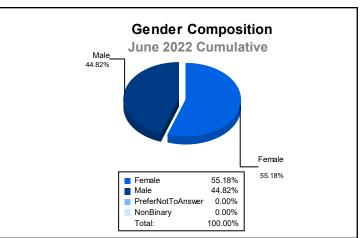
District 63 As of June 2022 Cumulative

Year	New Clubs	Dropped Clubs	Gain/ Loss Clubs	New Members	Charter Members	Reinstate Members	Transfer Members	Total Member Added	Total Members Dropped	Gain/ Loss Members
2017-2018	0	0	0	46	1	8	4	59	46	13
2018-2019	2	0	2	57	46	2	1	106	78	28
2019-2020	0	0	0	29	2	3	2	36	47	-11
2020-2021	0	0	0	63	1	1	2	67	66	1
2021-2022	1	2	-1	45	22	0	9	76	62	14
Average	1	0	0	48	14	3	4	69	60	9









MBR0065 Page 2 of 2 10/11/2022 7:46:55AM